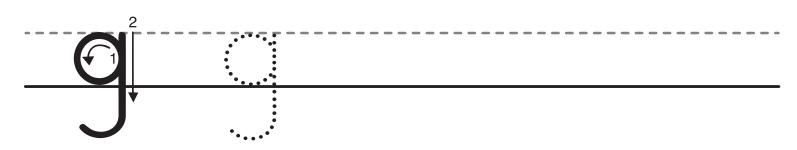
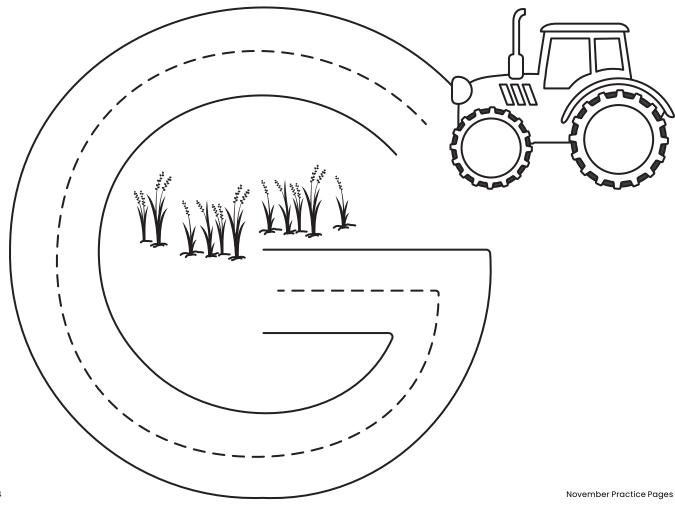
Have the child identify the letter G and make the /g/ sound. Trace the uppercase and lowercase letters. Practice printing the letter.

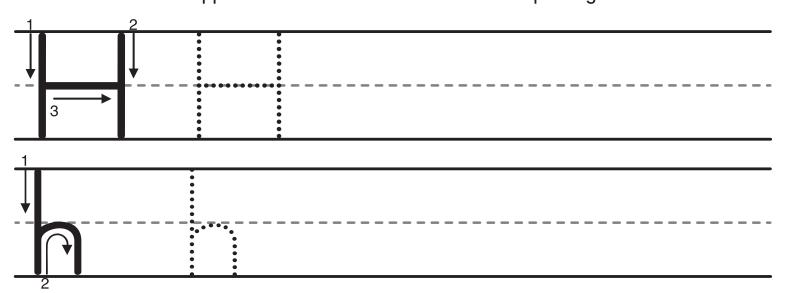





Trace along the letter G to help the tractor get to the wheat.



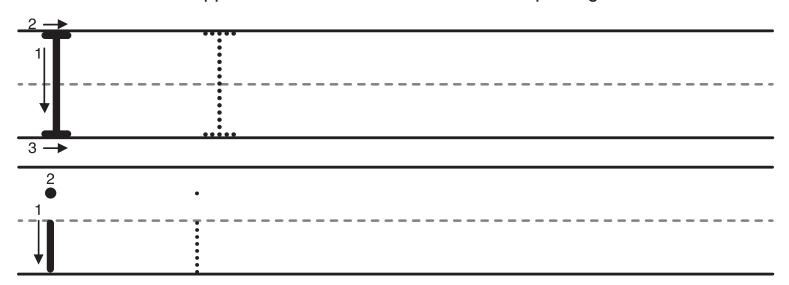
Have the child identify the letter H and make the /h/sound. Trace the uppercase and lowercase letters. Practice printing the letter.



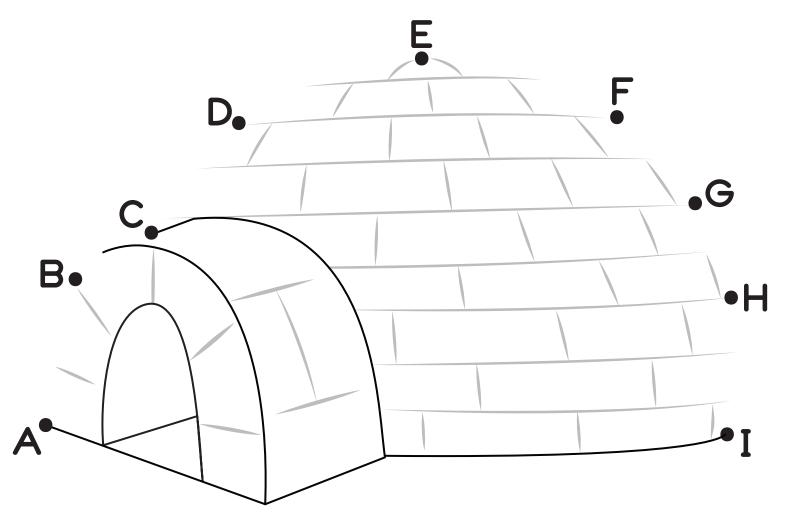
Draw some eggs in the hen's nest. Color the picture.



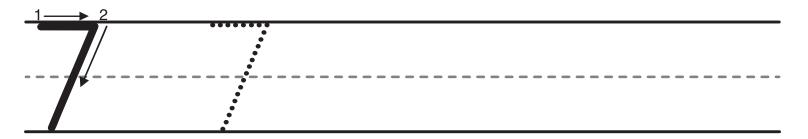
Have the child identify the letter I and make the /i/ sound. Trace the uppercase and lowercase letters. Practice printing the letter.




Connect the dots. What did you create? Color the picture.



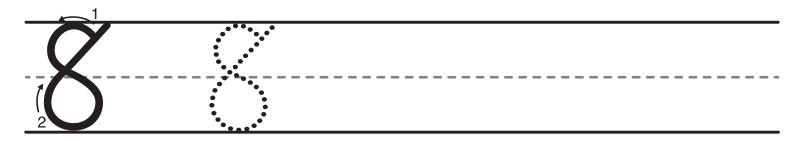
Say the number and trace the numeral. Practice printing the numeral.



Count the pumpkins. Print the numeral in the box. Color the pictures.



Say the number and trace the numeral. Practice printing the numeral.



Draw eight feathers on the turkey.



Color the cookies brown.





Make something with the small, medium, and large rectangles.

Lillio Learning™ 2024 November Practice Pages