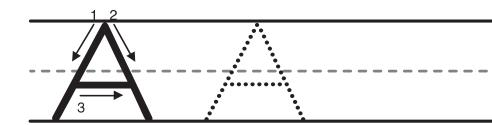
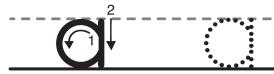


Have the child identify the letter A and make the /a/ sound. Trace the uppercase and lowercase letters. Practice printing the letter.



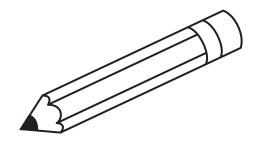


Color the pictures that begin with letter A.

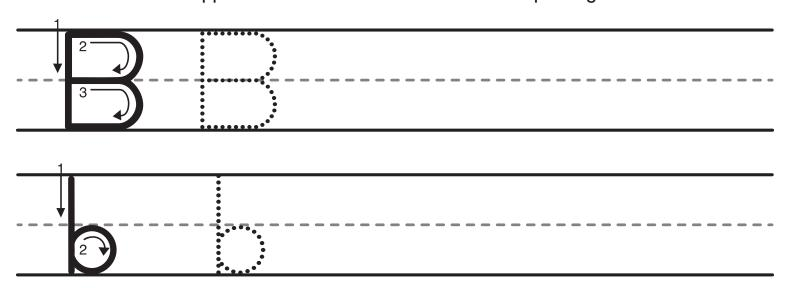




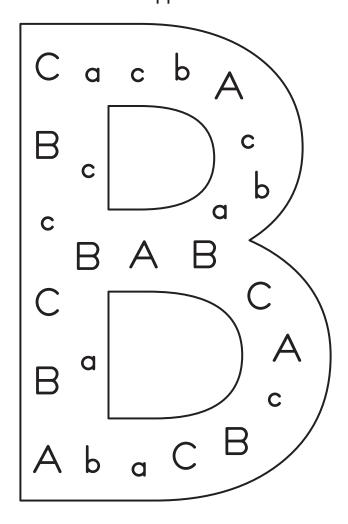




Have the child identify the letter B and make the /b/ sound. Trace the uppercase and lowercase letters. Practice printing the letter.



Find and circle all the uppercase and lowercase Bs.



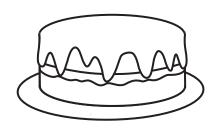
Have the child identify the letter C and make the /k/ sound. Trace the uppercase and lowercase letters. Practice printing the letter.



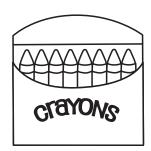


Circle and color the item in each row that starts with the letter C.




















Say the number and trace the numeral. Practice printing the numeral.




Draw a mouth on the face. Color the picture.



Say the number and trace the numeral. Practice printing the numeral.




Circle the two buttons that are the same. Color the pictures.




Say the number and trace the numeral. Practice printing the numeral.




Draw three buttons on the coat.



Color the crab red.





Make something with the small, medium, and large circles.

